
Animal Behaviour 77 (2009) 1227-1233



Contents lists available at ScienceDirect

Animal Behaviour



journal homepage: www.elsevier.com/locate/yanbe

Sperm depletion as a consequence of increased sperm competition risk in the European bitterling, *Rhodeus amarus*

Carl Smith^{a,*}, Christopher Pateman-Jones^a, Grzegorz Zięba^{b,1}, Mirosław Przybylski^{b,1}, Martin Reichard^{a,c,2}

^a Department of Biology, University of Leicester

^b Department of Ecology and Vertebrate Zoology, University of Łódź

^c Institute of Vertebrate Biology, Academy of Sciences of the Czech Republic

ARTICLE INFO

Article history: Received 22 July 2008 Initial acceptance 26 September 2008 Final acceptance 19 January 2009 Published online 14 March 2009 MS. number: 08-00491R

Keywords: alternative mating tactics European bitterling mating system Rhodeus amarus sexual conflict sexual selection sneaking sperm competition sperm economy Sperm depletion occurs when males are unable to maintain ejaculate size over successive ejaculations and appears to be widespread across multiple taxa. We used the European bitterling, a fish that lays its eggs in the gills of freshwater mussels, in experiments to investigate sperm depletion over different temporal scales at different levels of sperm competition risk. The spermatozoa density of territorial male ejaculates declined over five consecutive ejaculations, but mean ejaculate size was significantly larger if the male was exposed to a rival, suggesting males were sensitive to sperm competition risk and modulated ejaculate size in accordance with theoretical models. However, following successive matings over the course of a day, males exposed to rivals produced significantly smaller ejaculates than males with a low risk of sperm competition. Results are discussed with reference to a possible intersexual conflict over the size and distribution of ejaculates in the context of male sperm depletion and female sperm limitation.

© 2009 The Association for the Study of Animal Behaviour. Published by Elsevier Ltd. All rights reserved.

In species in which females mate promiscuously, the ejaculates of different males may compete simultaneously to fertilize the same set of ova in a process termed sperm competition. Sperm competition is recognized as an important mechanism of sexual selection that has shaped the evolution of animal mating systems (Parker 1990, 1998; Andersson 1994; Simmons 2001). Where the probability of female promiscuity is high (a high risk of sperm competition) males often show adaptations for sperm competition, including adaptations of testis size and structure (Byrne et al. 2002), ejaculate size (Briskie 1993), sperm morphology (Snook 2005) and behavioural adaptations for sperm competition avoidance (Smith et al. 2002). Because ejaculates may be physiologically

E-mail address: cs152@le.ac.uk (C. Smith).

expensive to produce (Nakatsuru & Kramer 1982; Van Voorhies 1992; Shapiro et al. 1994; Olsson et al. 1997; Warner 1997; Preston et al. 2001; Wedell et al. 2002), males are predicted to increase ejaculate expenditure when competing with a single rival, but reduce expenditure if the intensity of sperm competition (the extent of overlap of competing male ejaculates) is high, since the probability of fertilizing eggs diminishes with the number of competing males that attempt to fertilize the same set of ova (Parker et al. 1996). Males from a broad range of taxa appear sensitive to sperm competition and there is evidence that males may tailor ejaculate expenditure to maximize their long-term reproductive success (Gage 1991; Evans & Magurran 2000; Pilastro et al. 2002; Pizzari et al. 2003; Harris & Moore 2005; delBarco-Trillo & Ferkin 2006).

Sperm depletion or, conversely, the prudent control of ejaculate expenditure by males, also termed 'sperm economy', can occur when the allocation of sperm to current mating opportunities is traded off against the ejaculates of future matings. Sperm depletion can have consequences for female reproductive success, possibly resulting in females becoming sperm limited. Infertility rates in

0003-3472/ $38.00 \odot 2009$ The Association for the Study of Animal Behaviour. Published by Elsevier Ltd. All rights reserved. doi:10.1016/j.anbehav.2009.01.027

^{*} Correspondence: C. Smith, Department of Biology, University of Leicester, University Road, Leicester LE1 7RH, U.K.

¹ G. Zięba and M. Przybylski are at the Department of Ecology and Vertebrate Zoology, University of Łódź, Banacha 12/16, 90-237 Łódź, Poland.

² M. Reichard is at the Institute of Vertebrate Biology, Academy of Sciences of the Czech Republic, Květná 8, 603 65 Brno, Czech Republic.

nature can be high (Eberhard 1996), and females may sometimes obtain insufficient sperm to fertilize all their ova (Pitnick 1993; Royer & McNeil 1993; Stockley 1997; Rondeau & Sainte-Marie 2001; García-González 2004). In the blue-head wrasse, Thalassoma bifasciatum, an externally fertilizing fish, females prefer dominant males as mates but suffer reduced fertility when mating with these males as they produce smaller ejaculates than subordinate males (Shapiro et al. 1994: Rasotto & Shapiro 1998). The same can occur in lekking species, with females risking reduced fecundity when mating with dominant males (Jones 2001; Saether et al. 2001). Sperm limitation may lead to interfemale competition for access to males (Saether et al. 2001) and the evolution of male mate choice (Preston et al. 2005). There is also evidence that females may solicit matings from males, and mate with multiple partners, to increase their fertility (Gray 1997; Jennions & Petrie 2000; Smith & Reichard 2005; Reichard et al. 2007). Males may be especially susceptible to sperm depletion when they engage in sperm competition. If males increase ejaculate expenditure in response to an elevated risk of sperm competition they may face a concomitant increase in sperm depletion (Wedell et al. 2002).

In the present study we investigated the effect of sperm competition risk on male sperm depletion over successive ejaculations during a single mating, and over a series of matings, in the European bitterling, a small freshwater fish belonging to the carp family. The response of territorial male European bitterling to sperm competition appears consistent with that predicted by theoretical models of sperm competition. Territorial males elevate their ejaculation rate when competing with a rival (Candolin & Reynolds 2002; Smith et al. 2003, 2004), although there is no published evidence that they modulate ejaculate size. In addition, the fertility of bitterling eggs may not always be 100%. With only a single male to fertilize a clutch of eggs the rate of fertility averaged just 74%, rising to 94% when three males participated in a spawning (Smith & Reichard 2005).

During the spawning season, male bitterling either aggressively defend territories around mussels or perform sneaking behaviour, although males can play both roles and there are no morphological differences between territory holders and sneakers (Candolin & Reynolds 2002; Smith et al. 2002, 2004; Reichard et al. 2005, 2008). Dominance among males is determined by relative size (Casalini et al. 2009). Females develop long ovipositors, which they use to place their eggs into the gills of a mussel. Males fertilize the eggs by releasing sperm over the inhalant siphon of the mussel, often repeatedly in the course of a single mating. Water filtered by the mussel carries the sperm to the eggs where they are fertilized and undergo development for 3-4 weeks. Spawning occurs throughout the daylight hours, from dawn until sunset, and there is no evidence for temporal variation in spawning activity. Attempts to sneak fertilizations, by ejaculating over the mussels of rival males, are frequent (Smith et al. 2002) and successful (Reichard et al. 2004a, b). The reproductive biology of *R. amarus* was reviewed by Smith et al. (2004).

We measured ejaculate size by estimating the number of spermatozoa released during experimental spawnings to test two predictions. First, in competition with a single rival, territorial males should respond to a higher sperm competition risk by increasing their ejaculate expenditure, measured as size of ejaculate rather than simply ejaculate frequency. Second, as a consequence of increased ejaculation expenditure in response to greater sperm competition risk, males were predicted to face a higher probability of sperm depletion over a series of matings than males that did not face sperm competition from rivals. To enable these results to be interpreted in relation to typical rates of ejaculation, we conducted a field study to record male ejaculation rates under natural conditions.

METHODS

Study Species

The *R. amarus* used in laboratory experiments were caught using a small seine net from an oxbow lake adjacent to the River Vistula near the village of Soczewka, Poland, at the centre of the natural range of the bitterling in Europe (Van Damme et al. 2007). A total of 280 *R. amarus* were transported in river water to the University of Łódź and stored in indoor aquaria. *Unio tumidus* mussels were collected for experiments by hand before the start of the bitterling spawning season from the Sulejów reservoir, Poland, transported to the University of Łódź and stored in an outdoor pond. This mussel species is widespread and common in Central Europe and readily used by *R. amarus* for oviposition (Smith et al. 2000, 2001, 2004).

Experimental work with *R. amarus* was conducted during May 2006 in the aquarium suite of the University of Łódź. Experimental aquaria measured 60×40 cm and 40 cm deep. All fish used in the study were exposed to a natural light:dark cycle (approximately 15 h light, 9 h dark) and fed frozen chironomid larvae and dried fish flake food. Water temperatures were maintained at 22 °C, the optimum temperature for European bitterling reproduction, using thermostatic heaters.

At the end of each experiment all fish and mussels were returned to the locations from which they were collected and were used only once in experiments. The study was conducted under licence from the Central Panel for Animal Welfare, Czech Ministry of Agriculture and was approved by the ethical committees of the Institute of Vertebrate Biology and the Central Panel for Animal Welfare.

Ejaculation Rates Under Natural Conditions

We conducted a field study to quantify male ejaculation rates under natural conditions and to provide an estimate of sperm competition risk. We collected field data in Lake Dedova in the southeast of the Czech Republic, a site used previously for research studies (Smith et al. 2001, 2002, 2003). Visibility in this lake was good (Secchi disc reading of 1.0–1.3 m) and bitterling were abundant.

We collected 50 *Anodonta anatina* in early April, before the start of the bitterling spawning season, from a neighbouring lake and transported them to the test lake. This was the only species of mussel present in the test lake and is the preferred mussel species (Smith et al. 2000). Mussels were used from a neighbouring lake to limit the impact on the relatively small native mussel population. Mussels were stored in three plastic baskets half-filled with sand and covered with netting that prevented bitterling from spawning in them, but allowed normal feeding and ventilation by the mussels. The baskets were placed approximately 3 m from the bank in approximately 70 cm of water.

Behavioural observations began 3 days after transferring mussels to the study lake. We conducted observations at seven arenas, spaced approximately 20 m apart, around the lake margin 2–3 m from the shore and in a water depth of approximately 40–70 cm. Observations were made between 0900 and 1700 hours by a single observer on 15 days between 2 and 19 May 1999. At each arena a single mussel was placed in a flowerpot filled with sand and covered with a clear plastic cup. A male bitterling typically established a territory around the mussel within 15–30 min and began courting females. After a male had established a territory a snorkeller uncovered the mussel and observed the territorial male from a distance of 1.0–1.5 m until a spawning occurred. The timing and frequency of ejaculations by the territorial male and sneaking males were recorded. Once a spawning occurred, the precise time

was recorded and a cylindrical (diameter 80 cm) net set around the focal mussel was gently raised to capture all participants in the spawning. Fish retained in the net were captured using a hand net and marked by clipping the edge of their tail fin. Marked fish were immediately released, but the behaviour of marked territorial males was not recorded again. Fin clipping was accomplished quickly and thereby minimized any negative impacts on the fish. but unambiguously indicated a fish had been used in a trial. The amount of fin tissue removed was approximately 2% of the tail fin area and fish did not show any obvious responses to marking; marked fish were frequently seen within a short time of marking (10-15 min) defending mussels and performing courtship and spawning behaviour. Overall, fin clipping was judged to be less invasive than tagging, but more dependable than reliance on natural variation in appearance. Mussels were replaced after a spawning occurred and were used only once in the study.

Estimating Ejaculate Size

To estimate the size of ejaculates, we attached a BD Venflon winged cannula (Becton Dickinson Infusion Therapy, Helsingborg, Sweden) to the shell of U. tumidus mussels. The cannula wings were glued to the mussel shell, so that the sheath of the cannula lay along the shell, with the tip resting immediately adjacent to the inhalant siphon at the point at which male bitterling release sperm over the mussel. A 1 m long piece of plastic tubing 5 mm in diameter was fixed to each cannula and a syringe fitted to the open end. Immediately following ejaculation by a male bitterling, 300 mm³ of water was collected at the inhalant siphon of the mussel by drawing water into the plastic tubing using the syringe. The plastic tubing was detached at the junction with the cannula and the water sample was released into a 1 ml Eppendorf. The sample was gently mixed then pipetted onto a haemocytometer (Neubauer improved, VWR International, Vienna, Austria). We counted the spermatozoa in the sample using a binocular microscope (Nikon Eclipse E200) with a $40\times$ objective. Sperm cells were counted in five $1 \times 1 \times 0.1$ mm squares to obtain a mean sperm density for the subsample and multiplied up to the entire sample volume of 300 mm³ to give an estimate of total ejaculate size. A volume of 300 mm³ of water was sufficient to collect the entire ejaculate released over the mussel inhalant siphon, since collecting a larger volume did not yield higher estimates of total ejaculate size. No detrimental effects of attaching cannulas to mussels were observed; mussels continued to filter normally and mussel survival was 100%. Cannulas were removed from mussels after completion of the study. Mussels containing glochidia larvae in their outer gills were excluded from the study, since glochidia may affect the rate of mussel filtration (Tankersley & Dimock 1993).

Sperm Depletion Over the Course of a Mating

This experiment was conducted to estimate whether the size of ejaculates produced by male *R. amarus* declined over a series of consecutive ejaculations, under two treatments of sperm competition risk.

Six cannulas, three on each side, were attached to a *U. tumidus* mussel in the way described, with the tips of each cannula resting adjacent to the mussel's inhalant siphon. By using six cannulas we could remove successive ejaculates without disturbing experimental fish. A single male and a female bitterling that was ready to spawn (with an extended ovipositor) were released into an experimental aquarium with an experimental mussel. The mussel was covered so that the fish could see and smell the mussel but were unable to spawn. Pairs were randomly assigned to two treatments: low sperm competition risk, where the female and

territorial male were alone, or high sperm competition risk, where a single smaller rival male was added. Rival males were haphazardly selected from a pool of males and were used only once. Smaller rival males were used because male role is determined by relative size (Casalini et al. 2009), and therefore this mimicked a natural situation. Once fish had settled (territorial male courting female and displaying to rival male, female responding to courtship; typically between 30 and 60 min), the mussel was uncovered and observations started. Water samples were collected immediately after each of the first five ejaculations by the territorial male from randomly selected cannulas and the time interval between ejaculates was recorded. Collection of ejaculates did not unduly disturb spawning fish, with the interval between consecutive ejaculations by territorial males as short as 8 s.

A total of 13 replicates of each treatment were completed. Rival males were rarely able to ejaculate over the mussel, although if they did the replicate was restarted so that estimates of ejaculate size were for territorial males only. A different mussel was used for each replicate.

Sperm Depletion Over the Course of a Day

We conducted a second experiment to investigate changes in male ejaculate size in successive matings, over the course of a day of matings.

A single winged cannula was attached to a *U. tumidus* mussel in the way described, placed in an experimental aquarium and covered with a flowerpot. A second, exposed mussel with no cannula attached was placed together with a male bitterling and two females with extended ovipositors in the same experimental aquarium. Groups were randomly assigned to either a low (territorial male only) or high (territorial male and one rival) sperm competition risk treatment. Territorial and rival males were allowed to court the females and ejaculate over the uncannulated mussel throughout the day. Two females were used to ensure that spawnings occurred over the entire day. At three periods during the day the cannulated mussel was uncovered and the uncannulated mussel covered. We estimated territorial male ejaculate size by collecting a water sample in the way described above. After removing a water sample we again covered the cannulated test mussel and uncovered the original uncannulated mussel so that fish could continue to spawn. At the end of the experiment we counted the eggs spawned in uncannulated mussels nondestructively by gently prising the valves of the mussel apart using a mussel-opening device (Kitamura 2005).

Fish were randomly assigned to treatments, placed in aquaria, and presented with an uncannulated mussel at 0700 hours each morning that trials were conducted. The first water sample was collected in the morning (0900–1000 hours), a second at midday (1200–1300 hours) and the final sample in the afternoon (1500–1700 hours). A total of 12 replicates of each treatment were completed.

Data Analysis

All data were tested for normality using a Kolmogorov–Smirnov test and for homoscedasticity using a Bartlett test. Data that deviated from normality were ranked and the rank transformation statistic calculated (Kepner & Robinson 1988). To test for sperm depletion over the course of a mating, data were analysed using a mixed-model factorial ANOVA with repeated measures. The dependent variable was ejaculate size and we examined the effects of sperm competition risk (treatment), subject (nested within treatment), ejaculate number (repeated measure) and sperm competition risk*ejaculate number interaction. To test for sperm depletion over the course of a day, the dependent variable was ejaculate size and we examined the effects of sperm competition risk (treatment), subject (nested within treatment), time of day (repeated measure) and sperm competition risk*time of day interaction. The numbers of eggs laid in uncannulated mussels between treatments were compared using a t test.

As a test of repeatability of sperm counts, we estimated the standard deviation of differences between repeated measurements for each count and the standard deviation of the differences between means (Bland & Altman 1999). If 95% of differences between replicates lie within 1.96 standard deviations of this estimate then differences between measurements can be considered interchangeable. In the present study all differences in counts lay within this margin, suggesting high repeatability.

RESULTS

Ejaculation Rates Under Natural Conditions

A total of 37 spawnings were observed over a 15-day period. The $\overline{X} \pm$ SE rate of spawning was 4.8 \pm 0.47 matings/h, with a $\overline{X} \pm$ SE rate of ejaculation of 4.4 \pm 0.47 ejaculations/mating. A $\overline{X}\pm$ SE of 1.6 ± 0.32 sneaking males participated in each spawning (range 0–7), with 76% of spawnings involving at least one ejaculation by a sneaker male. There was no evidence for temporal variation in spawning or ejaculation rates during the course of each day of observations. There was no difference between observations made in the morning (0900-1300 hours) and afternoon (1300-1700 hours) in the mean interval between exposure of a mussel to fish and the time at which spawning occurred ($\overline{X} \pm SE$ delay : morning : 16.6 \pm 1.70 min; afternoon: 18.3 ± 2.59 min; unpaired *t* test: $t_{35} = 0.10$, P = 0.925). There was also no difference in the mean rate of ejaculation of territorial males between morning and afternoon observation sessions $(\overline{X} \pm SE \text{ frequency} : \text{morning} : 4.3 \pm 0.73 \text{ ejaculations};$ afternoon: 4.4 ± 0.60 ejaculations; unpaired *t* test: $t_{35} = 0.14$, P = 0.891).

Sperm Depletion Over the Course of a Mating

There was a significant difference in the size of ejaculates over five consecutive ejaculations (Table 1), with the first ejaculation always larger than the last (Fig. 1). There was a significant difference between low and high sperm competition risk treatments (Table 1, Fig. 1); mean ejaculate size was greater when a rival was present than when males were alone with a female. There was no significant interaction between treatment and ejaculation order (Table 1); the effect of sperm competition risk was comparable among ejaculations.

There was no significant difference in the mean interval among ejaculations between treatments (unpaired *t* test: $t_{22} = 0.41$, P = 0.685; $\overline{X} \pm SE = 34 \pm 4.6$ s), nor was there a significant correlation between territorial male size and ejaculate size (Pearson correlation: $r_{24} = 0.321$, P = 0.110).

Table 1 Repeated measures ANOVA table for ejaculate size over the course of a mating

Source	df	F	Р
Sperm competition risk	1	15.36	0.001
Subject	24	1.07	0.387
Ejaculate number	4	16.81	< 0.001
Sperm competition risk*ejaculate number	4	1.13	0.348

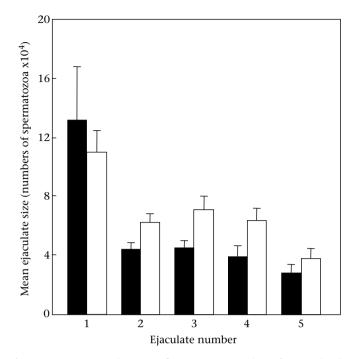


Figure 1. Mean \pm SE ejaculate size in five consecutive ejaculates of territorial male *R. amarus* at low (black bars) and high (white bars) levels of sperm competition risk.

Sperm Depletion Over the Course of a Day

There was a significant difference in the size of ejaculates produced by territorial males over the course of a day (Table 2, Fig. 2). Mean ejaculate size was larger in the morning $(\overline{X} \pm SE = 87\,333 \pm 11\,258$ spermatozoa/ejaculate) than in the afternoon $(40\,083 \pm 3497$ spermatozoa/ejaculate). There was no significant difference between treatments (Table 2), although there was a significant interaction between treatment and time of day (Table 2); the decline in ejaculate size over a day was significantly greater when territorial males were exposed to a rival (Fig. 2). There was no significant difference in the number of eggs laid in uncannulated mussels between sperm competition risk treatments (unpaired *t* test: $t_{22} = 1.26$, P = 0.221).

DISCUSSION

The costs of spermatogenesis are not trivial and when males mate with a succession of females they face a possibility of sperm depletion. A consequence for females of male sperm depletion is that they may receive insufficient sperm during mating to fertilize all their eggs (Wedell et al. 2002). In this study we investigated the consequences for male European bitterling fish of successive ejaculations during a mating, and successive matings over the course of a day, at two levels of sperm competition risk. Over five consecutive ejaculations the number of spermatozoa in ejaculates declined

able 2	
epeated measures ANOVA table for ejaculate size over the course of a day o	f
natings	

Source	df	F	Р
Sperm competition risk	1	0.01	0.925
Subject	22	3.10	0.001
Time of day	2	33.95	< 0.001
Sperm competition risk*time of day	2	6.16	0.004

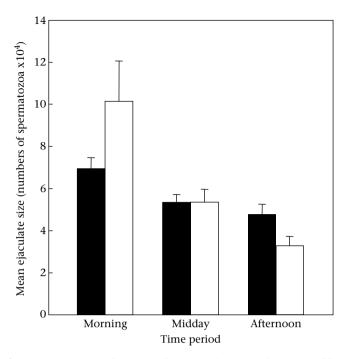


Figure 2. Mean \pm SE ejaculate size in the morning (0900–1000 hours), at midday (1200–1300 hours) and in the afternoon (1500–1700 hours) of territorial male *R. amarus* at low (black bars) and high (white bars) levels of sperm competition risk.

significantly. There was a significant effect of sperm competition risk, with mean ejaculate size significantly higher when males were exposed to a potential rival. This effect could not be explained by the length of interval between successive ejaculations, nor was there a significant effect of male size on ejaculate size. In a second experiment, ejaculate size declined over the course of a day of continuous spawning and a significant interaction between the timing of ejaculations and sperm competition risk was detected; males exposed to rivals initially produced the largest ejaculates, but over the course of a day of matings these males experienced a significantly greater decline in ejaculate size than males that were not at risk to sperm competition. This effect could not be explained by a greater number of spawnings by females exposed to two males rather than just one.

While it is often assumed that sufficient viable sperm are always released during mating, sperm depletion has been demonstrated to limit male fitness across a range of taxa (Møller 1991; Radwan 1997; Jones 2001; Preston et al. 2001; García-González 2004; Pattarini et al. 2006), and males preferred by females may be especially susceptible to sperm depletion (Warner et al. 1995; Jones 2001; Preston et al. 2001: Damiens & Boivin 2006). The results from the present study additionally demonstrate that males that respond to an increased risk of sperm competition by elevating ejaculate size and/or increasing ejaculation rate also face an increased risk of sperm depletion; allocation of sperm to current mating opportunities is traded off against ejaculate size in future matings. These results correspond with previous studies that have demonstrated sperm production to be sensitive to the risk of sperm competition, for example in the fruit fly Drosophila bifurca (Bjork et al. 2007) and the marine flatworm Macrostomum sp. (Schärer et al. 2005), although a direct link between the impact of sperm competition risk on sperm depletion has hitherto not been demonstrated empirically. A consequence of the trade-off between current and future ejaculate expenditure is seen in strategic ejaculate expenditure (Wedell et al. 2002; Pizzari et al. 2003) and sperm competition avoidance behaviour by males (Alonzo & Warner 1999; Smith et al. 2003), in combination with an increased frequency of compromised female fertility (Warner et al. 1995; García-González 2004).

The results of the present study suggest that male European bitterling are able to increase the size of ejaculates when confronted by a rival male, at least in the short term. Behavioural studies have previously demonstrated an increase in ejaculation rate in response to elevated sperm competition risk (Candolin & Reynolds 2002; Smith et al. 2002, 2003) but not ejaculate size. Notably, male *R. amarus* show adaptations of the testis, including a chambered sperm duct like that seen in blue-head wrasse (Shapiro et al. 1994; Rasotto & Shapiro 1998), which further suggests they may be able to control ejaculate size (Pateman-Jones 2008).

From field observations of natural spawning behaviour the risk of sperm competition for male bitterling appeared high under natural conditions, with the majority of matings involving more than one male. These field data yield an estimate of the rate of sperm releases by territorial male bitterling of 21 ejaculations/h, equating to over 200 ejaculations during 10 h of mating activity. These results suggest that experimental ejaculation rates were within the natural range for male bitterling, indicating that males face a significant risk of sperm depletion under natural conditions. There was no evidence for a temporal pattern of mating from the field study; spawning and ejaculation rates were equivalent during morning observations compared with later in the day. Consequently, changes in ejaculate size over the course of the day do not simply reflect a natural temporal pattern of declining spawning frequency, but more probably a physiological constraint on spermatogenesis.

Our findings have consequences for the mating tactics of male and female bitterling. A territorial male under natural conditions faces wide variation in the number of rivals at a mating: from solitary mating with a female, to competition with a single rival, to occasions when groups of 60 or more males may attempt to participate in a mating (Smith et al. 2000, 2002, 2003, 2004). If territorial males tailor ejaculate size to the circumstances of each spawning in which they participate, they may be able to achieve a higher reproductive success than with a fixed ejaculate size. On occasion, for example in the absence of rivals, this may entail a male conserving sperm at a cost of failing to fertilize an entire clutch of eggs (Smith & Reichard 2005). This pattern of sperm economy has been described in other species (Alonzo & Warner 2000; Petersen et al. 2001; Wedell et al. 2002; Pizzari et al. 2003). For females, attempts by males to conserve sperm that result in some of their eggs going unfertilized may prove a substantial fitness cost (Jennions & Petrie 2000; Wedell et al. 2002) and, consequently, the interests of territorial males and females may not coincide.

The response of female bitterling to the risk of reduced fertility through male sperm depletion/economy appears to be one of soliciting matings by multiple males (Smith & Reichard 2005). To do this they may have evolved a distinctive behaviour, termed skimming, which entails the female making contact with the mussel siphon with the base of her ovipositor, but without inserting the ovipositor into the mussel gill or releasing eggs. Skimming behaviour is distinct from missed ovipositions, in which the female attempts to spawn but misses the mussel siphon and deposits her eggs on the substrate (Smith et al. 2004). Skimming mimics spawning behaviour, at least to a human observer, and is thought to perform the function of signalling the willingness of a female to spawn (Smith & Reichard 2005), and serves as a cue for males to ejaculate over a mussel (Smith et al. 2007). Skimming behaviour is predicted to enhance female fitness by increasing the amount of sperm in the gill chamber of a mussel and thereby ensuring fertilization, and widening the range of males that participate in mating which will tend to increase the probability that mating partners are genetically compatible (Casalini et al. 2009).

Acknowledgments

We thank lain Barber, Mara Casalini, Mariella Rasotto and Rowena Spence for their comments, and two anonymous referees who helped improve the manuscript.

References

- Alonzo, S. H. & Warner, R. R. 1999. A tradeoff generated by sexual conflict: Mediterranean wrasse males refuse present mates to increase future success. *Behavioral Ecology*, **10**, 105–111.
- Alonzo, S. H. & Warner, R. R. 2000. Dynamic games and field experiments examining intra- and inter-sexual conflict: explaining counter-intuitive mating behavior in a Mediterranean wrasse, *Symphodus ocellatus*. *Behavioral Ecology*, 11, 56–70.
- Andersson, M. B. 1994. Sexual Selection. Princeton, New Jersey: Princeton University Press.
- Bjork, A., Dallai, R. & Pitnick, S. 2007. Adaptive modulation of sperm production rate in Drosophila bifurca, a species with giant sperm. Biology Letters, 3, 517–519.
- Bland, J. M. & Altman, D. G. 1999. Measuring agreement in method comparison studies. Statistical Methods in Medical Research, 8, 135–160.
- Briskie, J. V. 1993. Anatomical adaptations to sperm competition in Smith's longspurs and other polygynandrous passerines. Auk, 110, 875–888.
- Byrne, P. G., Roberts, J. D. & Simmons, L. W. 2002. Sperm competition selects for increased testes mass in Australian frogs. *Journal of Evolutionary Biology*, 15, 347–355.
- Candolin, U. & Reynolds, D. C. 2002. Adjustments of ejaculation rates in response to risk of sperm competition in a fish, the bitterling (*Rhodeus sericeus*). *Proceedings of the Royal Society of London, Series B*, 269, 1549–1553.
- Casalini, M., Agbali, M., Reichard, M., Konečná, M., Bryjová, A. & Smith, C. 2009. Male dominance, female mate choice and intersexual conflict in the rose bitterling (*Rhodeus ocellatus*). Evolution, **63**, 366–376, doi:10.1111/j.1558-5646.2008.00555.x.
- Damiens, D. & Boivin, G. 2006. Why do sperm-depleted parasitoid males continue to mate? *Behavioral Ecology*, **17**, 138–143.
- delBarco-Trillo, J. & Ferkin, M. H. 2006. Male meadow voles respond differently to risk and intensity of sperm competition. *Behavioral Ecology*, 17, 581–585.
- Eberhard, W. G. 1996. Female Control: Sexual Selection by Cryptic Female Choice. Princeton, New Jersey: Princeton University Press.
- Evans, J. P. & Magurran, A. E. 2000. Multiple benefits of multiple mating in guppies. Proceedings of the National Academy of Sciences, U.S.A., 97, 10074– 10076.
- Gage, M. J. G. 1991. Risk of sperm competition directly affects ejaculate size in the Mediterranean fruit-fly. Animal Behaviour, 42, 1036–1037.
- García-González, F. 2004. Infertile matings and sperm competition: the effect of 'nonsperm representation' on intraspecific variation in sperm precedence patterns. American Naturalist, 164, 457–472.
- Gray, E. M. 1997. Do female red-winged blackbirds benefit genetically from seeking extra-pair copulations? Animal Behaviour. 53, 605–623.
- Harris, W. E. & Moore, P. J. 2005. Sperm competition and male ejaculate investment in Nauphoeta cinerea: effects of social environment during development. Journal of Evolutionary Biology, 18, 474–480.
- Jennions, M. D. & Petrie, M. 2000. Why do females mate multiply? A review of the genetic benefits. Biological Reviews of the Cambridge Philosophical Society, 75, 21–64.
- Jones, T. M. 2001. A potential cost of monandry in the lekking sandfly, *Lutzomyia* longipalpis. Journal of Insect Behavior, **14**, 385–399.
- Kepner, J. L. & Robinson, D. H. 1988. Nonparametric methods for detecting treatment effects in repeated-measures designs. *Journal of the American Statistical Association*, 83, 456–461.
- Kitamura, J. 2005. Factors affecting seasonal mortality of rosy bitterling (*Rhodeus ocellatus kurumeus*) embryos on the gills of their host mussel. *Population Ecology*, 47, 41–51.
- Møller, A. P. 1991. Sperm competition sperm depletion paternal care and relative testis size in birds. American Naturalist, 137, 882–906.
- Nakatsuru, K. & Kramer, D. L. 1982. Is sperm cheap? Limited male fertility and female choice in the lemon tetra (Pisces, Characidae). Science, 216, 753–755.
- Olsson, M., Madsen, T. & Shine, R. 1997. Is sperm really so cheap? Costs of reproduction in male adders, Vipera berus. Proceedings of the Royal Society of London, Series B, 264, 455–459.
- Parker, G. A. 1990. Sperm competition games: sneaks and extra pair copulations. Proceedings of the Royal Society of London, Series B, 242, 127–133.
- Parker, G. A. 1998. Sperm competition and the evolution of ejaculates: towards a theory base. In: Sperm Competition and Sexual Selection (Ed. by T. R. Birkhead & A. P. Møller), pp. 3–54. London: Academic Press.

- Parker, G. A., Ball, M. A., Stockley, P. & Gage, M. J. G. 1996. Sperm competition games: individual assessment of sperm competition intensity by group spawners. Proceedings of the Royal Society of London, Series B, 263, 1291–1297.
- Pateman-Jones, C. 2008. Sperm competition and male mating tactics in the bitterling fishes. Ph.D. thesis, University of Leicester.
- Pattarini, J. A., Starmer, W. T., Bjork, A. & Pitnick, S. 2006. Mechanisms underlying the sperm quality advantage in *Drosophila melanogaster*. Evolution, 60, 2064–2080.
- Petersen, C. W., Warner, R. R., Shapiro, D. Y. & Marconato, A. 2001. Components of fertilization success in the bluehead wrasse, *Thalassoma bifasciatum. Behavioral Ecology*, 12, 237–245.
- Pilastro, A., Scaggiante, M. & Rasotto, M. B. 2002. Individual adjustment of sperm expenditure accords with sperm competition theory. *Proceedings of the National Academy of Sciences, U.S.A.*, 99, 9913–9915.
- Pitnick, S. 1993. Operational sex ratios and sperm limitation in populations of Drosophila pachea. Behavioral Ecology and Sociobiology, 33, 383–391.
- Pizzari, T., Cornwallis, C. K., Løvlie, H., Jakobsson, S. & Birkhead, T. R. 2003. Sophisticated sperm allocation in male fowl. *Nature*, **426**, 70–74.
- Preston, B. T., Stevenson, I. R., Pemberton, J. M. & Wilson, K. 2001. Dominant rams lose out by sperm depletion. *Nature*, 409, 681–682.
- Preston, B. T., Stevenson, I. R., Pemberton, J. M., Coltman, D. W. & Wilson, K. 2005. Male mate choice influences female promiscuity in Soay sheep. Proceedings of the Royal Society of London, Series B, 272, 365–373.
- Radwan, J. 1997. Sperm precedence in the bulb mite, *Rhizoglyphus robin*: contextdependent variation. *Ethology, Ecology and Evolution*, 9, 373–383.
- Rasotto, M. B. & Shapiro, D. Y. 1998. Morphology of gonoducts and male genital papilla, in the bluehead wrasse: implications and correlates on the control of gamete release. *Journal of Fish Biology*, 52, 716–725.
- Reichard, M., Jurajda, P. & Smith, C. 2004a. Male-male interference competition decreases spawning rate in the European bitterling (*Rhodeus sericeus*). *Behavioral Ecology and Sociobiology*, 56, 34-41.
- Reichard, M., Smith, C. & Jordan, W. C. 2004b. Genetic evidence reveals densitydependent mediated success of alternative mating tactics in the European bitterling (*Rhodeus sericeus*). *Molecular Ecology*, **13**, 1569–1578.
- Reichard, M., Bryja, J., Ondračková, M., Dávidová, M., Kaniewska, P. & Smith, C. 2005. Sexual selection for male dominance reduces opportunities for female mate choice in the European bitterling (*Rhodeus sericeus*). *Molecular Ecology*, 14, 1533–1542.
- Reichard, M., Le Comber, S. C. & Smith, C. 2007. Sneaking from a female perspective. Animal Behaviour, 74, 679–688.
- Reichard, M., Smith, C. & Bryja, P. 2008. Seasonal change in the opportunity for sexual selection. *Molecular Ecology*, 17, 642–651.
- Rondeau, A. & Sainte-Marie, B. 2001. Variable mate-guarding time and sperm allocation by male snow crabs (*Chionoecetes opilio*) in response to sexual competition, and their impact on the mating success of females. *Biological Bulletin*, 201, 204–217.
- Royer, L. & McNeil, J. N. 1993. Male investment in the European corn borer, Ostrinia nubilalis (Lepidoptera Pyralidae): impact on female longevity and reproductive performance. Functional Ecology, 7, 209–215.
- Saether, S. A., Fiske, P. & Kalas, J. A. 2001. Male mate choice, sexual conflict and strategic allocation of copulations in a lekking bird. *Proceedings of the Royal Society of London, Series B*, 268, 2097–2102.
- Schärer, L., Sandner, P. & Michiels, N. K. 2005. Trade-off between male and female allocation in the simultaneously hermaphroditic flatworm Macrostomum sp. Journal of Evolutionary Biology, 18, 396–404.
- Shapiro, D. Y., Marconato, A. & Yoshikawa, T. 1994. Sperm economy in a coral reef fish, Thalassoma bifasciatum. Ecology, 75, 1334–1344.
- Simmons, L. W. 2001. Sperm Competition and Its Evolutionary Consequences in Insects. Princeton, New Jersey: Princeton University Press.
- Smith, C. & Reichard, M. 2005. Females solicit sneakers to improve fertilisation success in the bitterling fish (*Rhodeus sericeus*). Proceedings of the Royal Society of London, Series B, 272, 1683–1688.
- Smith, C., Reynolds, J. D., Sutherland, W. J. & Jurajda, P. 2000. Adaptive host choice and avoidance of superparasitism in the spawning decisions of bitterling (*Rhodeus sericeus*). Behavioral Ecology and Sociobiology, 48, 29–35.
- Smith, C., Rippon, K., Douglas, A. & Jurajda, P. 2001. A proximate cue for oviposition site choice in the bitterling (*Rhodeus sericeus*). Freshwater Biology, 46, 903–911.
- Smith, C., Douglas, A. & Jurajda, P. 2002. Sexual conflict, sexual selection and sperm competition in the spawning decisions of bitterling, *Rhodeus sericeus*. *Behavioral Ecology and Sociobiology*, **51**, 433–439.
- Smith, C., Reichard, M. & Jurajda, P. 2003. Assessment of sperm competition by European bitterling, *Rhodeus sericeus*. Behavioral Ecology and Sociobiology, 53, 206–213.
- Smith, C., Reichard, M., Jurajda, P. & Przybylski, M. 2004. The reproductive ecology of the European bitterling (*Rhodeus sericeus*). Journal of Zoology, 262, 107–124.
- Smith, C., Yurong, Z., Liu, H. & Reichard, M. 2007. Deceptive female oviposition behaviour elicits male ejaculation in the European bitterling. *Journal of Fish Biology*, 71, 1841–1846.
- Snook, R. R. 2005. Sperm in competition: not playing by the numbers. Trends in Ecology & Evolution, 20, 46–53.
- Stockley, P. 1997. Sexual conflict resulting from adaptations to sperm competition. Trends in Ecology & Evolution, 12, 154–159.
- Tankersley, R. A. & Dimock, R. V. 1993. The effect of larval brooding on the filtration rate and particle-retention efficiency of *Pyganodon cataracta* (Bivalvia: Unionidae). *American Midland Naturalist*, **130**, 146–163.

- Van Damme, D., Bogutskaya, N., Hoffmann, R. C. & Smith, C. 2007. The introduction of the European bitterling (*Rhodeus amarus*) to west and central Europe. *Fish and Fisheries*, 8, 79–106.
- Van Voorhies, W. A. 1992. Production of sperm reduces nematode life-span. Nature, 360, 456–458.
- Warner, R. R. 1997. Sperm allocation in coral reef fishes. *Bioscience*, **47**, 561–564.
- Warner, R. R., Shapiro, D. Y., Marconato, A. & Petersen, C. W. 1995. Sexual conflict: males with the highest mating success convey the lowest fertilization benefits to females. *Proceedings of the Royal Society of London, Series B*, 262, 135–139.
- Wedell, N., Gage, M. J. G. & Parker, G. A. 2002. Sperm competition, male prudence and sperm-limited females. *Trends in Ecology & Evolution*, **17**, 313–320.