

Pavel Hozák

nozak@img.cas.cz

Laboratory of Biology of the Cell Nucleus

Regulation of gene transcription, nucleoskeleton, nuclear actin, myosin, ultrastructural methods

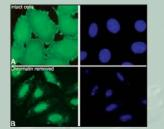
In diploid mammalian cells, some 6x10⁹ base pairs of DNA fold as a nucleo-protein complex (i.e. chromatin) into higher-order arrays so as to fit in a nucleus measuring only 10 µm. The nucleus also contains machineries for transcription of genes and processing of RNA products, and for precise DNA replication, repair and recombination. Nuclear interior is therefore functionally highly compartmentalized, and the recent evidence points strongly to structure-related regulation of nuclear functions – however, the mechanisms forming the 3D-structure of the nucleus are still mostly obscure. We therefore employ a multi-disciplinary approach in order to study nuclear functions in relation to the higher-order nuclear structures, e.g. nuclear bodies, the nucleolus, and the nucleoskeleton. Our research concentrates on: (1) the relationship between nuclear compartmentalization and regulation of gene expression, (2) structure, dynamics, and function of the nucleoskeleton, which might direct nuclear compartmentalization, (3) functions of nuclear myosin I and actin in transcription and gene expression, (4) development of new microscopy methods for ultrastructural studies.

Current grant support

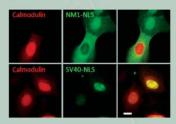
AS CR (KAN200520704); GA CR (GA204/07/1592; GD204/05/H023); Ministry of Education, Youth and Sports (LC 545; LC06063; 2B06063)

Selected recent papers

- <u>Kahle M</u>, Pridalova J, Spacek M, <u>Dzijak R</u>, <u>Hozak P</u>. Nuclear myosin is ubiquitously expressed and evolutionary conserved In vertebrates. Histochem Cell Biol. 2007;127:139-148.
- <u>Vlasakova J, Novakova Z, Rossmeislova L, Kahle M, Hozak P, Hodny Z</u>. Histone deacetylase inhibitors suppress IFNα-induced up-regulation of promyelocytic leukemia protein. Blood. 2007;109:1373-1380.
- Fulka H, John J C St, Fulka J, <u>Hozak P</u>. Chromatin in early mammalian embryos: achieving the pluripotent state. Differentiation. 2008;76:3-14.
- Ogushi S, Palmieri CH, <u>Fulka H</u>, Saitou M, Miyano T, Fulka J Jr. The maternal nucleolus is essential for early embryonic development in mammals. Science. 2008; 319:613-616.
- Strádalová V, Gaplovská-Kyselá K, <u>Hozák P</u>. Ultrastructural and nuclear antigen preservation after high-pressure freezing/freeze-substitution and low-temperature LR White embedding of HeLa cells. **Histochem Cell Biol.** 2008;130:1047-1052.



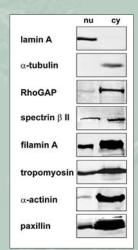
Vinculin is an actin-binding protein which is considered to be exclusively cytoplasmic. We demonstrate for the first time nuclear localization of vinculin in intact cells (A). The intensity of the signal becomes stronger after the removal of chromatin (B). Green: antivinculin antibody; blue: DNA.



Nuclear transport mediated by NM1 nuclear localizing signal (NLS) is inhibited by calmodulin. This suggests that NM1 transport to the nucleus might be regulated by calcium levels.



Pavel Hozák, Prof, DSc / Head of Laboratory Enrique Castano, Prof, PhD / Research Scientist Michal Kahle, MD, PhD / Research Scientist Vlada Philimonenko, PhD / Research Scientist Margaryta Sobol, PhD / Research Scientist Lenka Jarolímová, Dr / Research Assistant Anatoly Philimonenko, MSc / Research Assistant Karel Janoušek / Technician Iva Jelínková / Technician Pavel Kříž / Technician Ivana Nováková / Technician Rastislav Dzijak, MSc / PhD Student Jana Fukalová, MSc / PhD Student Alžběta Kalendová, MSc / PhD Student Sukriye Yildirim, MSc / PhD Student Jakub Kukla / Diploma Student Pavel Marášek / Diploma Student Lenka Pišlová / Secretary



Various actin-binding proteins were identified in nuclear extracts of Hela cells. Lamin and tubulin antibodies were used for control of purity of nuclear (nu) and cytoplasmic (cy) fractions. This information forms a basis for studying new components of nuclear structures.