

## Laboratory of Molecular Virology

Carcinogenesis, cell differentiation, photodynamic therapy

## **Michal Dvořák**

michal.dvorak@imq.cas.cz

The recent research efforts of the group focus on genes and molecular mechanisms involved in 1) malignant transformation of haematopoietic cells, melanocytes, nephrogenic blastema, liver and lung cells; 2] metastasis and interactions between a tumour and its microenvironment; 3) fate determination in multipotent neural cells and differentiation of myogenic precursors; 4) apoptosis induced by photoactivation of specific porphyrins and development of porphyrin derivatives for potential use in photodynamic therapy. In studies on cell fate determination, differentiation and malignant transformation of haematopoietic and neural cells (collaboration with the Institute of Anatomy, Prague), myb genes are used as tools to modulate development of avian cells and tissues. In studies on genes involved in the formation of kidney. liver and lung tumours in chicks, insertional mutagenesis by MAV retroviruses is exploited. Genes of the ear family serve as tools to affect epithelial and mesenchymal cell phenotypes and metastatic potential of experimental tumours. Porphyrin derivatives synthesized by the cooperating group (Institute of Chemical Technology, Prague) are used for experiments with targeted drug delivery and induction of cell death in cancer cells and tissues.

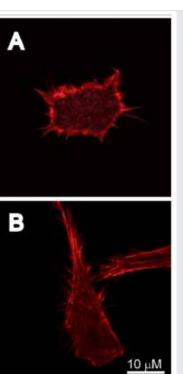


Fig. 1. Induction of the metastatic potential of the experimental tumour. The non-metastatic tumour cell (A) changes its phenotype (B) and acquires metastatic potential following Eqr1 expression.

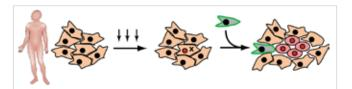
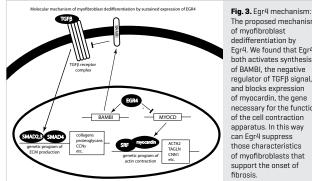


Fig. 2. The scheme of industasis - a previously unreported mechanism of promotion of malignant tumours. Tumour promotion has been very likely the trigger of the majority of human tumours. Tumour promotion consists of events capable of waking up a dormant incipient tumour cell (depicted by the cross) which has already accumulated genetic mutations (arrows) but remains under control of the surrounding microenvironment. It was found that normal non-malignant stray cells (green cell) can function as a tumourpromoting stimulus. We hypothesize that industasis might be the underlying cause of human multiple primary tumours.



The proposed mechanism of myofibroblast dedifferentiation by Egr4. We found that Egr4 both activates synthesis of BAMBI, the negative regulator of TGFB signal, and blocks expression of myocardin, the gene necessary for the function of the cell contraction apparatus. In this way can Ear4 suppress those characteristics of myofibroblasts that sunnort the onset of

Ministry of Education, Youth and Sports of the Czech Republic, LC06061 - Centre of Cell Invasiveness in Embryonic Development and Tumour Metastases, 2006-2011, M. Dvořák

- AS CR, KAN200200651 Nanoparticulate and supramolecular systems for targeted drug delivery, 2006-2010, J. Králová
- GA CR. GA301/09/1727 Large-scale identification of genes responsible for the formation of solid tumours, 2009-2012, M. Dvořák
- GA CR, GA203/09/1311 Synthetic probes for recognition of tumour markers: applications for cell directed apoptosis and targeted photodynamic therapy, 2009-2012, J. Králová
- GA CR, GAP305/10/2133 The study of satellite cells migration, 2010-2012, P. Kašpar

Čermák V, Kosla J, Plachý J, Trejbalová K, Hejnar J, Dvořák M. The transcription factor EGR1 regulates metastatic potential of v-src transformed sarcoma cells. Cell Mol Life Sci 2010 67(20): 3557-3568.

- 2. Králová J, Kejík Z, Bříza T, Poučková P, Král A, Martásek P, Král V. Porphyrin-cyclodextrin conjugates as a nanosystem for versatile drug delivery and multimodal cancer therapy. J Med Chem 2010 53(1): 128-138.
- З. Pajer P, Karafiát V, Pečenka V, Průková D, Dudlová J, Plachý J, Kašparová P, Dvořák M. Industasis, a promotion of tumor formation by nontumorigenic stray cells. Cancer Res 2009 69(11): 4605-4612. 4.
- Kralova J, Dvorak M, Koc M, Kral V. p38 MAPK plays an essential role in apoptosis induced by photoactivation of a novel ethylene glycol porphyrin derivative. Oncogene 2008 27[21]: 3010-3020. 5.

Kašpar P. Dvořák M. Involvement of phosphatidylserine externalization in the down-regulation of c-myb expression in differentiating C2C12 cells. Differentiation 2008 76(3): 245-252.

rom left:

Irena Moserová, MSc / PhD Student Michaela Starostová, MSc / PhD Student Jan Kosla, MSc / PhD Student Petr Kašpar, PhD / Research Fellow Vit Karafát, MSc / Research Fellow Vladimír Pečenka, PhD / Research Assistant Jana Strnková, MSc / Research Assistant Marta Dvořáková, MSc / Research Fellow Michal Dvořák, PhD / Head of Laboratory Vladimír Čermák, MSc / PhD Student Petr Pajer, MSc / PhD Student

81

Not on the picture: Jarmila Králová, PhD / Research Fellow Lenka Vágnerová / Diploma Student