## **ELEMENTAL ANALYSIS PATHWAYS**

Stanislava Matějková, Lucie Holasová, Štefan Štanga and Magdalena Hošková

**Structure confirmation** (NMR, MS methods, etc.)



CHN (PE automatic analyzer)

**Analytical Laboratory** 

What was synthetized?

If the difference from the theoretical composition is lower then 0,3%, the "theory" is considered as confirmed.

If the difference is bigger then 0.3%, analysis is repeated (difference of our results is usually lower then 0.3%).

### ELEMENTAL ANALYSIS

- **SAMPLE** 

(elemental composition of prepared material and/or a proof purity of chemical individuum)

ELEMENTS

**Sample soluble in MeOH** (in case of need after heatig, ultrasound treatment or after

adding of low amount of other

solvents - dioxane, toluene,

ACN, DMF, pyridine...)

Identification and quantitative

analysis by ED-XRF (SPECTRO iQII)

with a proper experimental method.


**FLUORINE** Mineralisation and determination by using ion selective electrode.

**Sample insoluble in MeOH** 

**Classical analysis** mineralisation and titration, (only P, S, Cl, Br, I; not in the presence of interfering elements). In case of evident difference from theoretical values a control qualitative ED-XRF analysis in suspension or powder form is provided.

In case of totally unexpected results, the sample is controlled by ED-XRF analysis, which detectable/determinable elements are present.

> When unexpected ED-XRF-detectable elements are identified - qualitative and (when possible) also quantitative ED-XRF analysis is performed. In case of an insoluble sample eventually classical titrimetric analysis is applied.



# If unexpected elements are present - their identification is done. Furthermore, quantitative analysis is performed, when a calibration method exists.

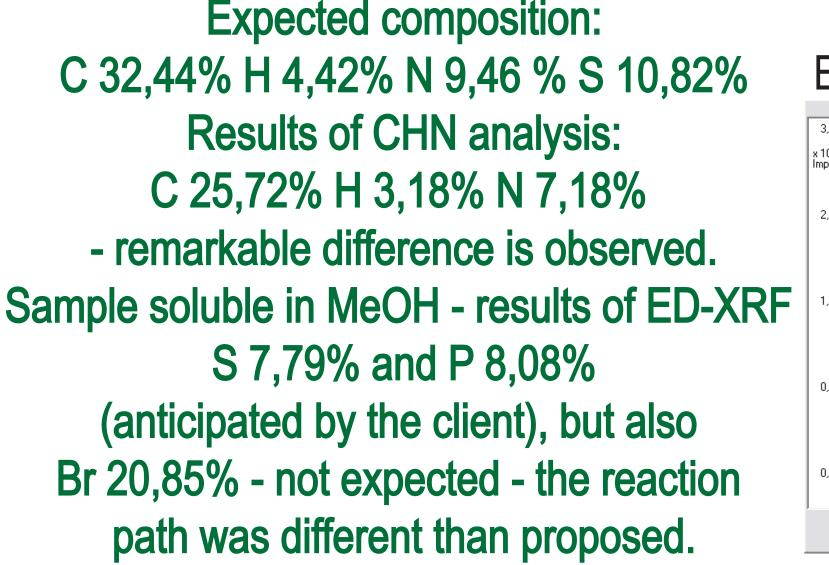
#### **Examples of difficult analysis:** Sample I:

Sample II:

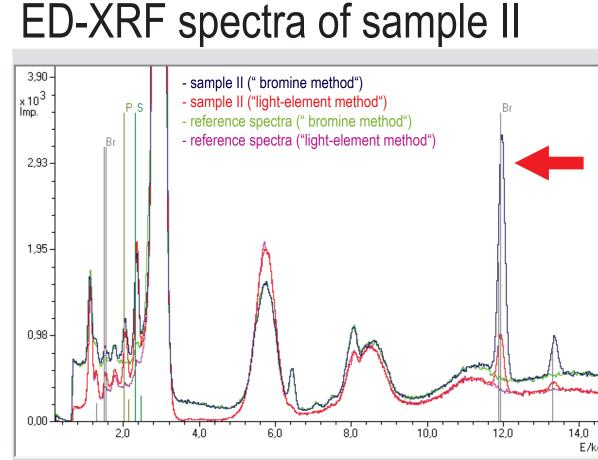
**Sample IIIA and IIIB:** 

Expected composition (rounded): C 32% H 1% N 5% Br 52%, structure confirmed by NMR and MS! **Results of CHN analysis:** C 0,8% H 0,05% N 0,2% ?! What was happend? Sample insoluble in MeOH, we performed ED-XRF analysis in powder form. In measured spectra of sample very weak peak of Br was observed, but extremely strong signal of S was obtained. After consultation with client: an unsuitable reduction reagent was used during synthesis, elemental sulfur was formed in reaction mixture (elemental sulfur is invisible by NMR and routine MS), sample contained ca. 98% of elemental S.

> Contact: Building A, Room No. 181 Phone: 220 183 118 e-mail: matejkova@uochb.cas.cz



### **Conclusion:**



Expected composition (both samples): C 33,9% H 5,12% Br 45,31% **Results of CHN analysis:** IIIA: C 1,11% H 10,97%; IIIB: C 1,36% H 11,25% **Qualitative ED-XRF analysis:** IIIA: only traces of Br (0,4%); IIIB: Br not detected Conclusion: after synthesis wrong fractions were isolated (dominant water matrix), the subsequent synthesis was succesfull.

Elemental analysis is besides the established methods of structure elucidation (MS, NMR, IR and other spectral methods) very important analytical methodology for correct characterization of prepared substance. Its absence can lead to very substantial mistakes in interpretation of information obtained. Elemental analysis (with suitable combination of other available methods) is very important and irreplaceable tool for determination of purity of a chemical individuum.