

# **Analytical Laboratory - Development of Analytical Services for Scientific Teams of IOCB: From Classical Chemical Methods to Sophisticated Instrumental Techniques** Stanislava Matějková, Lucie Holasová, Věra Bártová, Jaroslava Hniličková, Štefan Štanga and Magdalena Hošková

Building A, Rooms No. 181 and 229, phones: 118 and 268, matejkova @uochb.cas.cz, http://www.uochb.cz/web/structure/203.html

## About us ....

The Analytical Laboratory, formerly named Central Analytical Laboratory, is a part of the IOCB from its foundation in early fifties of the 20-th century. The Laboratory of Organic Elemental Analysis was a part of the Mass Spectrometry group since 1996. In the year 2007 the laboratory was established as an independent service department.

In the fifties the laboratory was a key source of information about either newly synthesized compounds or the isolated ones from natural materials. Howewer, the laboratory lost partially its original prominent position as a result of development and nowadays practically routine use of new physico-chemical methods of structural analysis, that means, for example, MS, NMR and FTIR spectrometries. Nevertheless, for complete characterization of synthetized and/or isolated substances the detailed and reliable elemental analysis is still an indispensable tool (optimally in combination with advanced methods of structural analysis). However, new methodologies and instrumental techniques are introduced to supplement and/or to replace the classical chemical methods of analysis, e.g. titrimetry. The implementation of instrumental methods is aimed at improvement of detection limit, sensitivity and other performance characteristics of analytical methods. Furthermore, the amount of sample required for analysis should be reduced and non-destructive techniques if possible should be applied. The range of elements determined has been expanded. The first carbon, hydrogen and nitrogen automatic analyzer Perkin Elmer 240 A was purchased in 1969, a new model 2450 C in 1983 and the current PE instrument in 1999. Next step of laboratory innovation was started in the year 2006 focused on the extension of number of elements determined (by instrumental techniques). A CyberScan lon 510 Meter with fluoride ion-selective electrode was purchased in 2006. On the IOCB meeting in Třešť 2008 we have presented our vision of the future:

# ...and the real progress 2008 - 2012

In August the 2008, a simultaneous ED-XRF spectrometer SPECTRO iQ was purchased and on the last IOCB meeting in Frymburk (2010) we have presented a succesfull employment of this instrumentation in sometimes almost detective work on detection of composition of various samples and materials. Compared to the situation presented in 2010 (details see the posters on our webbsite) the scale of quantitatively determined elements is nowadays significantly enlarged and new aplications and calibrations models have been developed, e.g. determination of elements in pressed pellets. After the detector replacement with a new one with Ta-colimator the determination of Pd is also possible, which was wery helpful for some groups of our institute. Actually quantitative-derminated and qualitative-identified elements are shown in following periodic table:

# **Perspectives & Developments - vision 2008**

The aim of the further development of the analytical laboratory is to **decrease** demands on required amounts of samples for analyses and to increase both the precision and accuracy of analytical results using more reliable and robust instrumental methods. To fulfill the aim we would like to upgrade laboratory and instrumental equipment of the analytical laboratory.

Firstly, we plan to buy an X-ray fluorescence spectrometer primary dedicated for determination of "light" elements (from sodium). The instrument allows simultaneous identification and quantification of a lot of elements. X-ray fluorescence is an accepted technique for analyzing the elemental composition of samples in the concentration range between 10<sup>-4</sup> %...100%. The calculation of the sample composition is based on the intensity of the main elemental lines. The tested SPECTRO iQ spectrometer is equipped with an air cooled 50 W end window X-ray tube. The primary tube spectrum is monochromatized and polarized by a doubly bent HOPG crystal. Solids, pressed pellets, liquids or loose powder can be used in different methods. The excellent analytical performance of the SPECTRO iQ was demonstrated in various application reports. The energy-dispersive X-ray fluorescence spectrometer could replace the classical titrimetric determinations of S, P, Cl, Br and I, which require quite high amounts of samples (8 – 15 mg per one determination of a single element). Furthermore, we expect that various elements (e.g. metals in organic samples - not determined yet) can be determined in future. The method is sufficiently sensitive and non-destructive. We suppose, that the required amount of a sample for determination of a set of elements decrease bellow 5 mg. Considering the minimal requirements on sample preparation for X-ray fluorescence analysis and the non-destructivity of the technique, the major part of the sample will be given back to the client.


Various sets of samples prepared in our laboratory were tested preliminary in collaboration with Ing. Kolečkář (Spectro CS) on X-ray fluorescence spectrometers in Kleve, Germany and in glassworks Kavalier in Sázava. Both the sample preparation procedure and sample storage conditions have been developed. Satisfactory results have been obtained even at low concentration range. Hence, a successful implementation of the X-ray fluorescence spectrometry is expected for simultaneous determination of a set of elements in organic samples.






e lium 2182 2 2 8	Automatic analyzer PE Classical titrimetry ISE electrode ED-XRF - quantitative analysis - determination ED-XRF - qualitative analysis - identification											6 C Carbon 12.0107 14 Si Si	7 N Nitrogen 14.006/34 15 R	8 O 0xygen 15,9994 16 Setter	9 F Unados 18.509820592 17 Clianos	2 He Helium 4,003 10 Ne 20.1797 18 Ar Argon
050 0	21	22	23	24	25	26	27	28	29	30	26.981535 31	28.0855 32	30.07376h	<u>32.066</u> 34	35,4527	39.948 36
<b>a</b> um 78	Scandium 44,955910	Ti Titanium 47.867	V Vanadium 50.9415	Cr Orientium 51,3961	Manganese 54.938049	Fe 55.845	Co Cabele 58,933200	Ni xiekei 58.6934	Cu 63,546	Zn 65.39	Ga Gallum 69.723	Germanium 72.61	As Arsenic 74.92160	Se Selenium 75.96	Br	Krypton 83.80
	39	40	41	42	43	44	45	46	47	48	49	50	51	52	53	54
m	Y Yurnam	Zr Zireonium	Niobium	Mo Molybdenum	Tc Technetium	Ru Rothenima	Rh Kinadiram	Pd Pollodima	Ag	Cd Coluina	In Indian	Sn Tim	Sb Antimony	Te Tellurium	A Indian	Xe
_	88.90585 57	91.224 72	92.90638 73	95.94 74	(98) 75	101.07 76	102,90550 77	106,42 78	107.8682 79	112.411 80	114.818 81	118,710	<u>121.760</u> 83	127.60 84	126.9044X 85	131.29 86
8	La	Hf	Та	W	Re	Os	Ir	Pt	Au	Hg	TI	Pb	Bi	Po	At	Rn
17	Lanthanum 138,9055	Hafnium 178.49	Tantalum 180.9479	Tungsten 183.84	Bhenium 186.207	Osmium 190.23	Iridium 192.217	Flemm 195.078	Gald 196,96655	Merency 200.59	Thallium 204.3833	Test 207.2	Bannth 208,98038	Polonium (209)	Astatine (210)	Radon (222)
-	89	104	105	106	107	108	109	110	111	112	113	114				
n )	Actimum (227)	Rf Rutherfordium (261)	Dubnium (262)	Seaborgium (263)	Bh Bohrium (262)	Hassium (265)	Mt Meitnerium (266)	(269)	(272)	(277)						
			58	59	60	61	62	63	64	65	66	67	68	69	70	71
			Ce	Pr	Nd	Pm	Sm	Eu	Gd	Tb	Dy	Но	Er	Tm	Yb	Lu
			Cerium 140.116	Praseodymium 140.90765	Neodymium 144,24	Promethium (145)	Samarium 150.36	Europium 151.964	Gadolinium 157.25	Terbium 158.92534	Dysprosium 162.50	Holmium 164.93032	Ethium 167.26	Thulium 168.93421	Viterbium 173.04	Latetium 174.967
			90	91	92	93	94	95	96	97	98	99	100	101	102	103
			Th	Pa	Uiamum	Np	Pu	Am	Cm	Bk	Cf	Es	Fm	Md Mendelevium	No	Lr
			232.0381	231.03588	238.0289	(237)	(244)	(243)	(247)	(247)	(251)	(252)	(257)	(258)	(259)	(2

But still several demands of our clients have shown that there are several issues which cannot be solved with our existing equipment, for example the determination of lightest elements such as Li, B,... analysis in cases of strong interferences of chararacteristic lines of determined elements in complex samples and trace analysis e.g. in biochemical and/or biological samples. We have performed many tests and preliminary measurements and finally, we decide to purchase ICP-OES spectrometer.









**ICP-OES spectrometer SPECTRO ARCOS** 

Sample introduction system

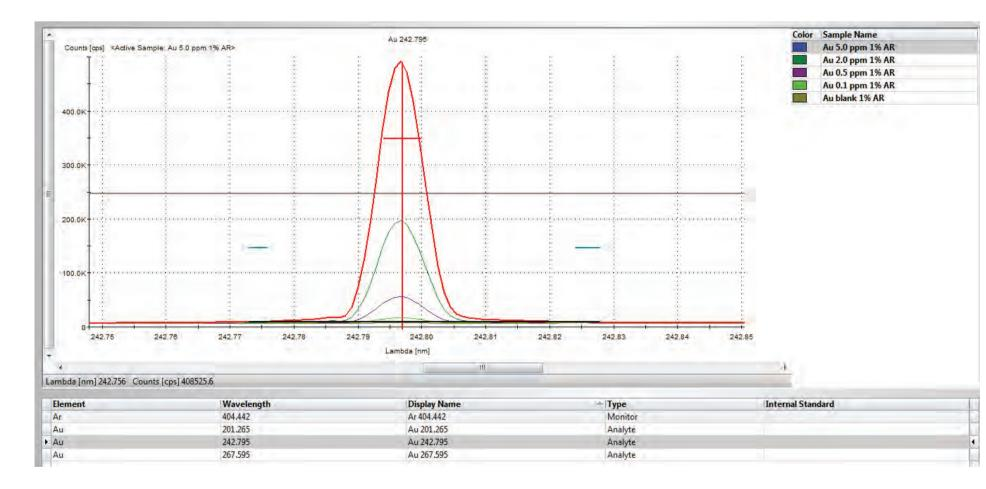
**Plasma torch and SOP - optical interface** 

# How does the ICP-OES work?

Inductively coupled plasma/optical emission spectrometry (ICP-OES) is a powerful tool for the determination of elements in a variety of different sample matrices. With this technique, usually liquid samples are injected into a radiofrequency-induced argon plasma using one of a variety of nebulizers or sample introduction techniques. The sample mist reaching the plasma is quickly dried, vaporized, and energized through collisional excitation at high temperature (8 000 - 10 000 K). The atomic emission emanating from the plasma is viewed in either a radial or axial configuration, collected with a lens or mirror, and imaged onto the entrance slit of a spectrograph. Simultaneous multielement determinations are performed for up to 70 elements with the combination of a polychromator and an array detector. The LODs' occur usually in ppb - ppt range. The analytical performance of such systems is competitive with most other inorganic analysis techniques, especially with regards to sample throughput and sensitivity.

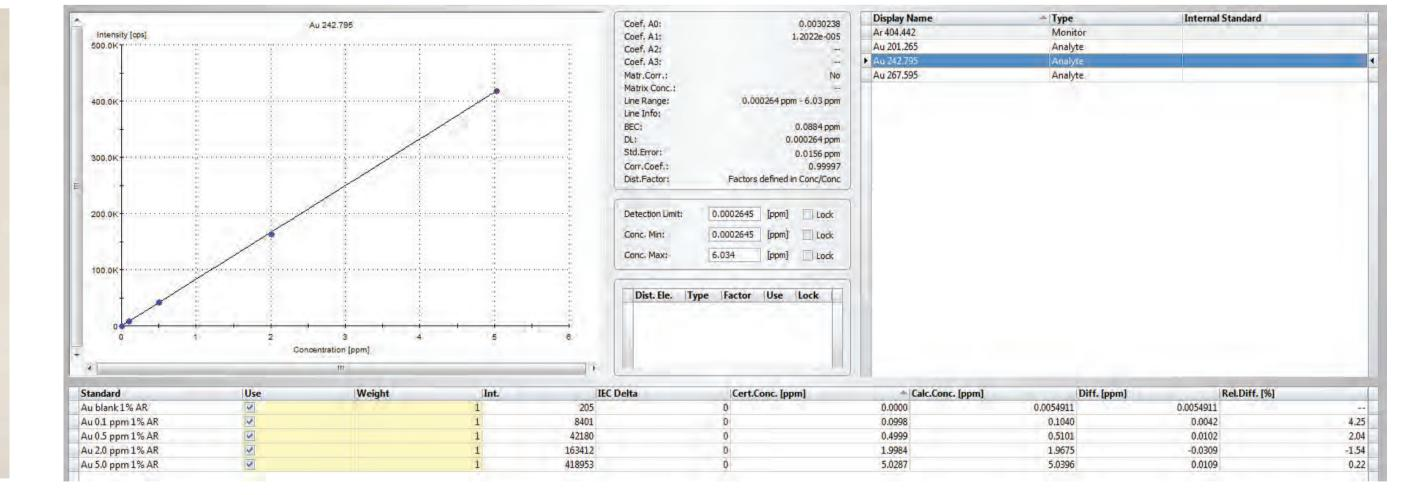
In February 2012 the SPECTRO ARCOS optical emission spectrometer (SPECTRO Analytical Instruments, Kleve, Germany) with radial plasma observation was installed. The SPECTRO ARCOS features a Paschen-Runge spectrometer mount, employing the Optimized Rowland Circle Alignment (ORCA) technique. Consisting of two hollow section cast shells, optimized small volume and 32 linear CCD detectors, the wavelength range between 130 and 770 nm can be simultaneously analyzed, allowing complete spectrum capture within 2s. Due to the unique reprocessing capabilities of the system, a new measurement is not required even if additional elements or lines are to be determined at a later date. The optic is hermetically sealed and filled with argon, continuously circulated through a filter, which absorbs oxygen, water vapor and other species. High optical transmission in the VUV is achieved, allowing the determination of non-metals as well as the use of prominent and interference free lines. An air-cooled ICP-generator, based on a free-running 27.12 MHz system, ensures excellent stability of the forward power even in the case of rapidly changing sample loads. All relevant ICP operating parameters are software controlled, allowing easy selection of the optimum operating conditions. The instrument is equipped with several sample introduction systems to perform optimal analyses of a wide variety of samples with their different matrices. The instrument is very robust and stable and allows the element determination also in heavy matrices for example high salted solutions or organic matrices. Currently we have first succesfull experience with determination of several elements in strange matrices using ICP-OES, for example Au in nanoparticlulate systems, Gd in bumblebees cells extracts, P and Au and/or S and Hg simultaneously in complex organic samples (inaccessible by XRF due to overlap of characteristic lines).

For further development we would like (1) to purchase additional sample introduction systems and an autosampler to minimize the amount of sample required for individual analysis, to reduce consumption of argon and time of analysis, (2) to upgrade our equipment for sample treatment and digestion techniques using heaters with heating controll, and (3) to introduce an equipment for microwave-assisted sample digestion or autoclave digestion.



Example of single line - Au 242.795 nm





#### **Example of calibration - determination of Au**

••••

### **Other our Services**

Furthermore, the standard analytical services provided to the scientific staff of the IOCB include

optical rotation measurement of organic compounds using the **polarimeter Autopol IV (Rudolph Research Analytical, USA)** and some other analytical determinations using volumetric analysis or ion selective electrode. Precisely weighting of low amounts of samples for some experiments of our scientific colleagues is also performed. The Laboratory is equipped with analytical balance AX and microbalance MX5 (Mettler Toledo); they are used for precise weighing of samples. After estabilishing of the project for archivation of all relevant samples synthetized on the Institute, which is partially realised by the staff of our laboratory, a new microbalance ME5 (Sartorius, Germany) has been purchased recently.

Acknowledgement: We would like to thank the current management of the Institute especially the director Zdeněk Havlas for confidence and support of our job and development.

