## Detection of Copper-binding Pesticides using Copper Affinity Electrochemical Separation Electrospray Ionization Mass Spectrometry



## Jana Jaklová Dytrtová<sup>1\*</sup>, Michal Jakl<sup>2</sup>, Tomáš Navrátil<sup>3</sup>

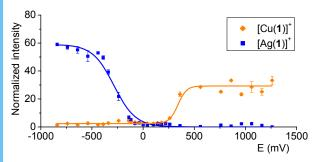
<sup>1</sup> Institute of Organic Chemistry and Biochemistry of the AS CR, v.v.i., Flemingovo náměstí 2, CZ-166 10 Prague 6, Czech Republic

<sup>2</sup> Department of Agro-Environmental Chemistry and Plant Nutrition, Faculty of Agrobiology, Food and Natural Resources, Czech University of Life Sciences Prague, Kamýcká 129, CZ-165 21 Prague – Suchdol, Czech Republic

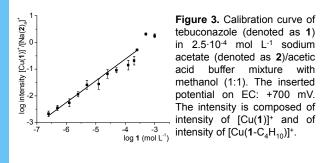
<sup>3</sup> J. Heyrovský Institute of Physical Chemistry of the AS CR, v.v.i., Dolejškova 3, CZ-182 23 Prague 8, Czech Republic

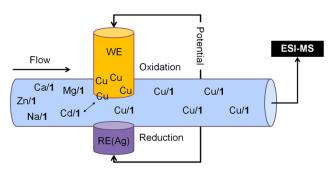
\* E-mail: <u>dytrtova@uochb.cas.cz</u>

The detection and speciation of pesticides in environmental matrices is essential to insight into their role in the environment as well as it is one of current scopes of modern analytical chemistry. The interactions of metals (e.g., Ca, Cu, Mg, Zn) with pesticides have not been satisfactorily described up to now. Due to the fact that many pesticides are able to form relatively stable complexes with transition-metal ions, the metals present in soil may enter a plant together with pesticides present in soil [1, 2]. The analytical tools for the determination of total contents of the most frequent pesticides in biological samples have been satisfactorily developed [3]. However, these methods are inapplicable for detection of metal complexes with pesticides, because these methods include some kind of separation prior to the analytical measurement and the separation step may destroy the majority of these complexes.



**Figure 1.** Dependence of normalized intensities of the tebuconazole (denoted as 1) complexes  $[Cu(1)]^+$  and  $[Ag(1)]^+$  on the inserted potential on the **EC**. The sample solution contained 2.5  $\cdot 10^{-4}$  mol L<sup>-1</sup> of 1, in sodium acetate buffer (2.5  $\cdot 10^{-4}$  mol L<sup>-1</sup>) mixed with methanol (1:1).



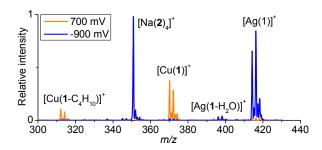


We developed a new method based on hyphenation of an electrochemical cell (EC) [4] with electrospray ionization mass spectrometer. It can be utilized for:

(i) detection of metal complexes with pesticides,

(ii) trace analysis of pesticides in environmental matrices,

(iii) stability and stoichiometry determination of such complexes.



**Figure 2.** ESI-MS spectra of tebuconazole (denoted as 1,  $1.5 \cdot 10^{-4}$  mol L<sup>-1</sup>) in sodium acetate (denoted as 2)/acetic acid buffer ( $2.5 \cdot 10^{-4}$  mol L<sup>-1</sup>) mixture with methanol (1:1) measured in two potentials; positive +700 mV (orange) and negative -900 mV (blue).

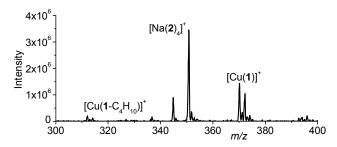
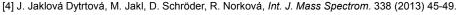


Figure 4. ESI-MS spectra of the soil solution spiked with tebuconazole (denoted as 1); 25 % of the soil solution, 25 % of sodium acetate (denoted as 2)/acetic acid buffer ( $2.5 \cdot 10^{-4}$  mol L<sup>-1</sup>) and 50 % methanol.

[1] J. Jaklová Dytrtová, M. Jakl, D. Schröder, E. Čadková, M. Komárek, Rapid Commun. Mass Spectrom. 25 (2011) 1037-1042.

- [2] R. Norková, J. Jaklová Dytrtová, M. Jakl, D. Schröder, Water Air Soil Pollut. 223 (2012) 2633-2640.
- [3] L. Alder, K. Greulich, G. Kempe, B. Vieth, Mass Spectrom. Rev. 25 (2006) 838-865.





ACKNOWLEDGEMENTS

This work was supported by the Czech Science Foundation (J. Jaklová Dytrtová; project No. 13-21409P), and by the Ministry of Education, Youth and Sports of the Czech Republic (M. Jakl; S grant).